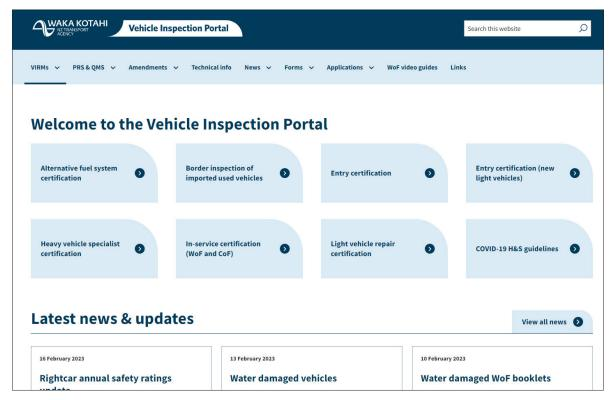
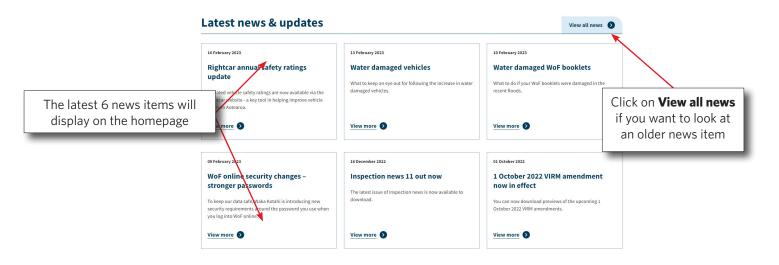


While it looks different to the old portal, most things are still in the same place.



News

The last 6 news items will now display on the homepage of the portal. If you need to look for older news items, you can click on **View all news** for a full list of news items.







Top level navigation

Click on the arrow to open the options, and then click to select. For the homepage, you can also just click the VIRM you want.

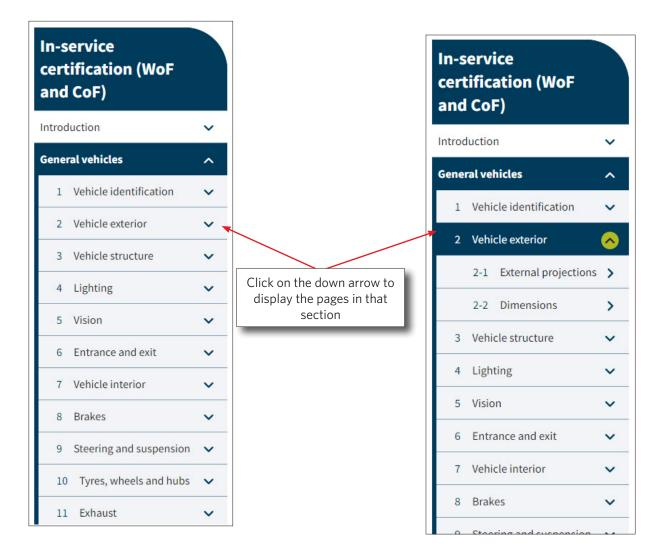
WAKA KOTAHI NC TRANSPORT Vehicle Inspe	ction Portal	Search this website O
VIRMs A PRS&QMS V Amendments V	Technical info News 🗸 Forms 🗸 Applications 🗸 WoF video guides	Links
VIRMs Alternative fuel system certification >	Click on the arrow to display the dropdown and choose your manual ,	Close ×
Border inspection of imported used vehicles >	Heavy vehicle specialist certification > COVID-19 H&S guidelines >	
Entry certification >	In-service certification (WoF and CoF) >	
Heavy vehicle specialist O	In-service certification (WoF and CoF)	COVID-19 H&S guidelines
	Or you can click on the manual from the homepage	

Navigating in the manual

Each manual will still have navigation down the left side of the screen.

To move around within the manual you can click on a page or click on the dropdown arrow to show more items underneath that page.

You won't be able to hover over an item to expand the pages underneath it anymore.



VIRM pages

VIRM pages still have the tabs at the top, along with pop ups for notes, tables and images. Also still in place are the breadcrumbs to tell you where you are in the site, as well as the **Print** and **PDF** buttons.

There are some new features too. There is a new **Back to top** button, as well as **sticky tabs**. Sticky tabs mean when you scroll down the page, the tabs stay at the top to help you know where you are.

Reasons for rejection	Tables and images	Summary of legislation			
4. A protruding component, 5. A protruding object or fitti	Sticky tabs	vision or control.			
Modifications					
6. A modification (Note 4 🕕) affects an external projection – including a protruding object or fitting that has a functional					
Note 4	Close	rtification (Table 2-1-1), and			
Modify means to change a vehicle from its original state by altering, substituting, adding or removing any structure, system, comport or equipment, but does not include repair. Note pop ups (click the X					
Repair means to restore a damaged or worn vehicle, its struct systems, components or equipment to within safe tolerance condition when manufactured, including replacement with equivalent undamaged or new structures, systems, components or equipment.					
		overseas system as described in reclinical bulletin is.			
	safety of other motor vehicles,	maintenance of objects and fittings that protrude from the exterior of the pedestrians and cyclists. The attachment of such objects and fittings to nanual.			
Note 2 Ornamental object or fitting m	eans an object or fitting that do	es not have a practical purpose, eg bonnet emblems.			
Note 3 Functional object or fitting me on.	ans an object or fitting that has	a practical p Back to top button spare wheel carriers, and so			
Noto 4		Back to top			

Feedback

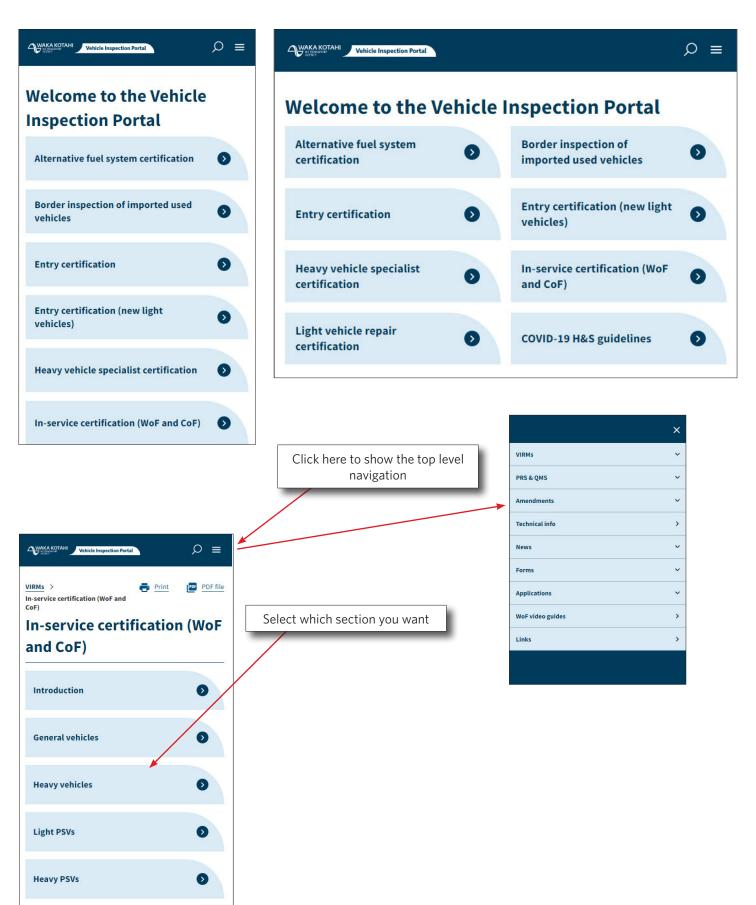
The feedback link has now moved to the footer at the bottom of every page.

Click on this when you're on a page if you want to send us feedback about that page.

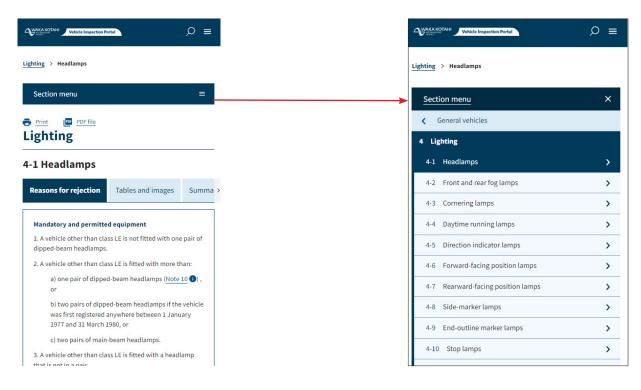
Nevigetien		Useful links	Click on Feedback at the bottom of the page to give us feedback about the page you're viewing.
Navigation		Userut links	
VIRMs >	News 💙	Feedback	
PRS & QMS >	Forms	Sign up for news >	
Amendments >	Applications >		
Technical info 💙	WoF video guides >		
Privacy policy Legal disclaime	er Copyright		

Mobile friendly

The Vehicle Inspection Portal is now mobile friendly. This means that it changes format to fit phones and tablets. The structure of the website is the same, and there's all the same features too. Some of the navigation is a little different though.



Once you are further into the manual, click the Section menu (three horizontal lines) to navigate to different sections.

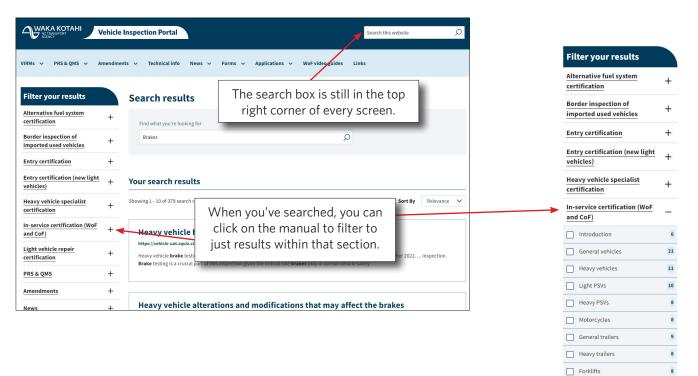


Search

We've implemented a new search engine that should make it easier to find the things you're looking for.

Once you've searched for something, you can refine your results by selecting a manual or sections within a manual down the left-hand side of the screen.

Search suggestions will also appear as you type.



Tractors

7